Vol. 25 (2): 292–300 http://journal.ipb.ac.id/index.php/JIPI DOI: 10.18343/jipi.25.2.292

The Fruit Characteristics of Ambon Forest Nutmeg (*Myristica fatua* Houtt) and Banda Nutmeg (*Myristica fragrans* Houtt)

(Perbandingan Komposisi Kimia dan Kadar Minyak Atsiri Buah Pala Hutan Ambon (*Myristica fatua* Houtt) dan Banda (*Myristica fragrans* Houtt))

Karmanah^{1,2}, Slamet Susanto^{3*}, Winarso Drajad Widodo³, Edi Santosa³

(Diterima Oktober 2019/Disetujui Maret 2020)

ABSTRACT

Ambon Forest nutmeg (Myristica fatua Houtt) is one of the endemic plants in Indonesia. The morphological characteristic of Ambon Forest nutmeg is slightly different from that of Banda nutmeg (Myristica fragrans Houtt) i.e., it is not used as spices, but its oil is used as a lamp oil. This study aimed to determine the chemical components and essential oils of Ambon Forest nutmeg derived from its seeds, mace, and flesh compared to Banda nutmeg. Extractions of essential oils were performed using a steam hydro-distillation. Analysis of chemical compositions and contents of essential oil was carried out using a Gas Chromatography-Mass Spectrometry (GCMS) instrument and SNI 06-2388-2006 method. The essential oil contents in Ambon Forest nutmeg were relatively low, i.e., 0.63% in the seeds, 0.30% in the mace, and 0.04% in the flesh compared to Banda nutmeg i.e., 1% in the seeds, 40% in the mace, and 3.5% in the fruit flesh. The chemical compositions of essential oils showed that M. fatua Houtt contained 12 compounds in the seeds, 24 compounds in the mace, and 17 compounds in the fruit flesh, while for Banda Nutmeg, the contents of essential oils were found 18 compounds in the seeds, 10 compounds in the mace, and 15 compounds in the fruit flesh. M. fatua Houtt contained the highest Copaene, i.e., 28.41% in the seeds, 10.42% in the mace, and 23.33% in the fruit flesh. Myristicin, as the main marker compound of nutmeg oil, was also found in Ambon Forest nutmeg i.e., 1.3% in the seeds, 1.16% in the mace, and 5.19% in the fruit flesh. However, these results showed lower contents when compared to Banda nutmeg with Myristicin contents of 8.72% in the seeds, 10.14% in the mace, and 10.46% in the fruit flesh.

Keywords: Essential oil, Myristica fatua Houtt, Myristica fragrans Houtt, Nutmeg

ABSTRAK

Pala Hutan Ambon (Myristica fatua Houtt) merupakan salah satu spesies pala endemik di Indonesia. Secara morfologi, pala ini sedikit berbeda dari pala Banda (Myristica fragrans Houtt), yaitu tidak digunakan sebagai rempah, namun minyaknya digunakan untuk minyak lampu. Penelitian bertujuan untuk mengetahui komposisi kimia dan minyak atsiri pala Hutan Ambon yang berasal dari biji, fuli, dan daging buah serta dibandingkan dengan pala Banda. Ekstraksi minyak atsiri dilakukan dengan cara destilasi uap air. Analisis komposisi kimia minyak atsirinya dilakukan menggunakan instrumen Gas Chromatography-Mass Spectrometry (GCMS). Metode analisis komposisi kimia minyak atsiri dilakukan berdasarkan SNI 06-2388-2006. Hasil analisis kadar minyak atsiri biji pala Hutan Ambon adalah sebesar 0,63%, fuli sebesar 0,30%, dan daging buah sebesar 0,04%, yang lebih rendah dibandingkan dengan pala Banda, yaitu pada biji sebesar 1%, fuli sebesar 40%, dan daging buah sebesar 3.,%. Komposisi kimia minyak atsiri pala Hutan Ambon teridentifikasi sebanyak 12 senyawa dari minyak biji pala, 24 senyawa dari fuli, dan 17 senyawa dari daging buah, sementara pala Banda mengandung sebanyak 18 senyawa di biji, 10 senyawa di fuli, dan 17 senyawa di daging buah. Pala Hutan Ambon menghasilkan senyawa Copaene yang kandungannya paling tinggi dibandingkan dengan senyawa lainnya, yaitu di dalam biji sebanyak 28,41%, fuli sebanyak 10,42%, dan pada daging buah sebanyak 23,33%. Myristicin, sebagai senyawa penciri utama pada minyak pala, ditemukan pada pala hutan Ambon dengan kandungan di dalam biji sebesar 1,30%, fuli sebesar 1,16%, dan pada daging buah sebesar 5,19%, namun hasilnya juga tergolong rendah dibandingkan dengan pala Banda dengan kandungan di dalam biji sebesar 8,72%, fuli sebesar 10,14%, dan daging buah sebesar 10,46%.

Kata kunci: Minyak atsiri, Myristica fatua Houtt, Myristica fragrans Houtt, Pala

INTRODUCTION

Ambon Forest nutmeg (*Myristica fatua* Houtt) is one of the endemic nutmeg species found in Indonesia, especially in the Maluku region (Lim 2012; Fajriah *et al.* 2017). Physically, the size of *M. fatua* Houtt nutmeg is slightly larger than that of Banda nutmeg (*M. fragrans* Houtt) and the surface of the fruit skin is coated by

Graduate School, Department of Agronomy and Horticulture, Faculty of Agriculture, IPB University, IPB Darmaga Campus, Bogor 16680

² Faculty of Agriculture, Nusa Bangsa University, Jl. KH Sholeh Iskandar Km. 4, Tanah Sareal, Bogor 16166

³ Department of Agronomy and Horticulture, Faculty of Agriculture, IPB University, IPB Darmaga Campus, Bogor 16680

^{*} Correspondence Writer: Email: slmtsanto@gmail.com

powder (like flour) (De Wild 2000). The fruits are not used as herbs, but traditionally the fruits are often used as an aphrodisiac drug, and the oil is used as a lamp oil (Heyne 1987). Ambon Forest nutmeg is in one family with Banda nutmeg, but it is not as well-known as Banda nutmeg and there are not many researches that describe the chemical components and contents of essential oils in this species so that its benefits are unrevealed as a spice or as a flavor. Fajriah & Megawati (2015) study reported that the ethyl acetate fraction of the extract of M. fatua leaves showed a high toxicity and indicated its potential to be developed as an anticancer drug. Therefore, research on the chemical composition and content of essential oils of Ambon Forest nutmeg (Myristica fatua Houtt) needs to be conducted to investigate whether the Ambon Forest nutmeg can be optimally utilized as the Banda nutmeg.

Banda nutmeg (Myristica fragrans Houtt) is a commercial-spice crop in the forms of seeds and mace which is the main commodity in the world-spice trade. This plant produces essential oils which are used for health and as a flavor. Pal et al. (2011) reported that the main components in essential oil of M. fragrans Houtt are sabinene, myristicin, safrole, elemicin, αpinene, β-pinene, and camphene. The results of the other studies indicated that the chemical content of nutmeg-seed extract in the form of essential oils and oleoresin had been widely used in various applications of food as a flavor agent such as in milk-based drinks production, food based on animal meat, as well as in the health and beauty products such as aroma therapy, perfume, toothpaste, and in traditional medicine (Assagaf et al. 2012).

According to Smith (2014), nutmeg essential oil contains 5-15% of volatile oil. Volatile oil consists of monoterpenic hydrocarbons (80%), alcohol (5%), and aromatic fractions of ether (myristicin, elemicin, safrole, methyleugenol, eugenol, isoeugenol, and toluene) and the other groups of compounds. Myristicin is the most important component, which is found of almost 4-12% in essential oils. The hallucinogenic myristicin component has been reported to be used as an effective insecticide and has a toxic effect on pests (Pal et al. 2011). According to Shafiq et al. (2016), nutmeg essential oil has a broad spectrum of antifungal and is potential as a long-term inhibitor so that it is recommended to be used in antifungal drug formulations as well as in food preservation. This study aimed to determine the chemical components and essential oils of Ambon Forest nutmeg derived from its seeds, mace, and flesh and are compared to Banda nutmeg.

MATERIALS AND METHODS

Study Area

The materials used were the Ambon Forest nutmegs from Morella region in Ambon Island, Indonesia. The area is located at the coordinates of

3°31'11.4" South latitude and 128°13'15.6" East longitude at a height of 47.6 m above sea level. Banda nutmegs were obtained from nutmeg farmers in the Ambon region which is located at 3°32'37.9" South latitude and 128°12'48.0" East longitude. The collected nutmegs were then separated by the seeds, mace, and fruit flesh.

Research Procedures

• Identification of nutmeg species

The identification of nutmeg species was performed at the "Herbarium Bogoriense", Botany Division of the Biology Research Center, the Indonesian Institute of Sciences, Bogor, to clearly identify the identity of collected Ambon Forest and Banda nutmeg samples.

Essential oils extraction

Extractions of nutmeg essential oils from seeds, mace, and fruit flesh of Ambon Forest nutmeg were carried out in the essential oil distillation unit of the Indonesian Spices and Medicinal Plants Research Institute (BALITTRO), Bogor using the water steam distillation method. The method used in the distillation of nutmeg oil followed the method of Ketaren (1987), with the stages of analysis as follows: The cleaned material was dried for two weeks to reduce the water content of the material to about 10-15%. As much as 200 g of material was chopped by a chopper machine into small pieces that pass the filter size about 0.5 cm². As much as 50 g of the sample was taken for determination of water content before distillation. The chopped material was put into a distillation flask then water was added to a volume of 1 liter. The flask was boiled at a temperature of 100°C for 10 to 12 hours until all oil in the material was extracted. The extracted nutmeg oil was separated from distilled water using anhydrous sodium sulfate (NA2SO4) and then it was filtered to obtain pure nutmeg essential oil. The extracted oil was then measured for its oil content, and its chemical component was also analyzed.

Chemical components analysis of essential oils

Chemical component analysis of essential oils was performed using a gas chromatography and mass spectrometry (GCMS) instrument of Agilent Technologies 7890 with auto sampler and 5975 Mass Selective Detector and Chemstation data analysis system. The chemical components analysis of essential oils was carried out based on the chemical components analysis of essential oils of Indonesian National Standard (SNI) 06-2388-2006. The analysis was conducted at the Regional Health Laboratory, Jakarta.

The operating conditions of the gas chromatography instrument were as follows: HP Ultra 2 column was equipped with a capillary column length of 30 m, an internal diameter of 0.20 mm with a film thickness of 0.11 µm. Programmed column temperature was from 140–280°C with an increase of 1.2 ml/min, injector temperature of 250°C, the mobile

gas was Helium with a flow rate of 1.2 mL/min, the detector type was a flame ionization, with a sample volume of 5 μ l and split ratio of 8:1.

Data Analysis

Calculation of the concentration of each oil component was determined by calculating the peak area percentage of each component of the total peak area on the chromatogram expressed in percentage. An authentic mass spectrum library from the National Institute Standard of Technology (NIST) was used as a standard to identify the spectrum of each peak in the chromatogram. Data analysis of the chemical components of essential oils was performed using R Stat 3.1.0 software to generate a heatmap profile for the classification of essential oils.

RESULTS AND DISCUSSION

Nutmeg Species Identification

The identification results of the two nutmeg samples showed that *M. fatua* Houtt belongs to the Myristicaceae family with the code L1227 PHS and it was in one family with the Banda nutmeg (*Myristica fragrans* Houtt) (the Indonesian Institute of Sciences, 2019). The morphologies of Ambon Forest nutmeg and Banda nutmeg are shown in Figure 1.

Based on Figure 1, it was visually observed that Ambon Forest nutmeg and Banda nutmeg had morphological similarities where each fruit consisted of three parts, i.e., fruit flesh, seeds consisting of shell and mace, but based on some morphological characteristics of fruit, seeds, and mace, Ambon Forest nutmeg was different from Banda nutmeg (Table 1). Ambon forest nutmeg fruits were larger in size with a powder coated skin (similar to flour/coated powder), while Banda nutmeg fruits had a slick skin. Another difference was that the fruit flesh taste was astringent

not like the taste of nutmeg fruit flesh which was generally spicy, and the size of the seeds was bigger but both the seeds and the mace did not have a typical nutmeg aroma.

Essential Oils Extraction

Figure 2 shows the essential oil contents from the extraction of three parts of Ambon Forest nutmeg which are the seeds, mace, and fruit flesh.

The results showed that the essential oil contents of seed, mace, and fruit flesh of Ambon Forest nutmed were 0.63; 0.30; and 0.04%, respectively (Figure 2). The essential oil contents of Ambon Forest nutmeg were different when compared to Banda nutmeg, in which the essential oil contents of the three parts of Ambon Forest nutmeg were relatively low although the water content of the analyzed material was relatively the same, which was in the range of 6-8%. The study of Jamal & Agusta (2004) showed different results that M. fatua Houtt essential oil content obtained from mace was 0.81% and seed was 0.73%. These results also indicated that M. fatua Houtt essential oil contents were still low when compared to essential oils of Banda nutmeg. The difference in these analytical results of essential oil contents with the research carried out was due to the analyzed fruit sources originated from different plants and environments. Differences in essential oil contents are influenced not only by plant genetic factors but also by environmental factors (Figueiredo et al. 2008; Ma'mun 2013). Both of the results in this study indicated that the M. fatua Houtt essential oil content was still relatively low when compared to the essential oil contents in the seeds and mace of the Banda nutmeg fruit. The low content of these essential oils causes the aromas of the seeds and mace of Ambon forest nutmeg to be less strong. The aroma and taste of nutmeg seeds and mace are the main components in their use as spices.



Figure 1 A Ambon Forest nutmeg and its parts of fruit flesh (A1), seeds (A2), and mace (A3); B. Banda nutmeg and its parts of fruit flesh (B1), seeds (B2), and mace (B3).

Table 1 Morphological characters of fruit, seeds, and mace of Ambon Forest nutmeg (*Myristica fatua*) and Banda nutmeg (*Myristica fragrans*)

Character	Myristica fatua	Myristica fragrans		
Color of fruit skin	Orange brownish	Yellow brownish		
Skin surface of the fruit	Coated powder	Slick		
Color of fruit flesh	White	Milky white		
Taste fruit flesh	Astringent	Spicy		
Average fruit weight per item (g)	97	46.8		
Shape of fruit	Oblong (ID=1.4)	Oval (ID =1.18)		
Flavor of fruits	Not necessarily	Fragrant (Typical nutmeg)		
Color of mace	Orange gray	Blood red		
Taste of mace	Spicy	Spicy		
Flavor of mace	Not necessarily	Fragrant (Typical nutmeg)		
Closure of mace (%)	25	87		
Average fruit gross weight per item (g)	1.45	1.81		
Color of seed shell	Shiny black	Blackish brown		
Average seed weight per item (g)	22.50	9.93		
Shape of seed (ID)	Oblong (ID=1.61)	Oval (ID =1.16)		

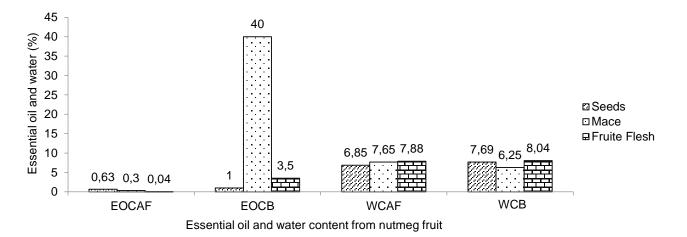


Figure 2 Essential oil contents (EOC) and water contents (WC) of Ambon Forest (AF) and Banda (B) nutmegs.

Chemical Components Analysis of Essential Oils

The results of GCMS analysis of the chemical components of essential oils from seeds, mace, and fruit flesh of Ambon Forest nutmegs are shown in Table 2. The essential oil chemical components of Ambon Forest nutmeg seed consisted of 12 compounds, mace essential oil consisted of 24 compounds, and fruit flesh oil consisted of 17 compounds. There were three chemical compounds found in the seeds, mace, and fruit flesh of Ambon Forest nutmeg, i.e., Copaene, Caryophyllene, and Myristicin compounds. The results showed that the contents of Copaene in the three parts of nutmeg were the highest compared to the other compounds, with the content in the seeds was 28.41%, in the mace was10.42%, and in the fruit flesh was 23.33%. Copaene or α-copaene compounds with the chemical formula C₁₅H₂₄, are tricyclic sesquiterpenes found in several different plants, including Ceratitis capitata (Nishida et al. 2000), Cedrelopsis grevei (Afoulous et al. 2013), and Xylopia laevigata (Quintans et al. 2013).

Several studies on α -copaene in essential oils indicated that α -copaene compounds had anticarcinogenic, antioxidant, hepatoprotective, and anti-inflammatory activities (Vinholes *et al.* 2013). The

results of the other studies revealed that α-copaene had important biological activities including as antigenotoxic and antioxidant (Turkez *et al.* 2013), α-copaene also had a potential as an anticancer agent that required further studies (Turkez *et al.* 2014). Caryophyllene compound is one of the main components of essential oils from seeds, mace, and fruit flesh of Ambon Forest nutmeg each with content of 38.13% in seeds, 10.31% in mace, and 3.05% in fruit flesh. Caryophyllene compounds have biological activities, such as antibacterial, anti-asthma, anti-inflammatory, and are used as a flavor in perfumes and fungicides productions (Jamal & Agusta 2004).

Results of GCMS analysis showed the identified essential oil chemical components in the Banda nutmeg were 18 chemical compounds in the seed, 10 compounds in the mace, and 15 compounds in the fruit flesh (Table 3). The analytical results showed that the oil of seeds, mace, and fruit flesh of Banda nutmeg were dominated by the monoterpene group. In total, there were eight components of the essential oil chemical compounds found in the seeds, mace, and fruit flesh oils, i.e., Alpha-pinene, Beta-pinene, Myristicin, Beta-phellandrene, (+)-4-carene, Beta-myrcene, D-limonene, and Gamma-terpinene, where

Table 2 Component and concentration of essential oils from seeds, mace, and fruit flesh of Ambon Forest nutmeg (Myristica fatua Houtt)

Seeds Oil						Flesh Oil								
Component ¹	Class ²	Conc (%) ³	RT⁴	Q ⁵	Component ¹	Class ²	Conc (%) ³	RT⁴	Q^5	Component ¹	Class ²	Conc (%) ³	RT⁴	Q^5
Caryophyllene	S	38.13	29.156	99	Caryophyllene	S	10.31	29.001	99	Caryophyllene	S	3.05	29.001	99
/lyristicin	Α	1.30	51.964	99	Myristicin	Α	1.16	51.964	99	Myristicin	Α	5.19	51.965	99
Copaene	S	28.41	23.757	99	Copaene	S	10.42	23.647	99	Copaene	S	23.33	23.704	98
Germacrene D	S	2.69	34.854	98	Germacrene D	S	1.95	40.868	99	Curcumene	S	3.96	8.268	98
Guaiol	Α	1.35	49.406	99	Guaiol	Α	5.28	49.406	99	D-Limonene	S	4.97	9.363	99
Samma-	S	1.77	22.344	98	Curcumene	S	7.36	38.287	99	Beta-	M	15.78	9.711	91
Elemene										Phellandrene				
Beta-Copaene	S	2.20	25.963	99	Beta-curcumene	S	7.91	36.782	99	o-Cymene	M	2.58	12.039	97
- Humulene	S	4.97	32.778	97	Cis-muurole-3,5-diene	S	2.00	37.568	97	Linalool	M	11.97	25.868	96
Germacrene B	S	3.25	40.887	99	Eugenol	PP	2.72	50.440	98	Eugenol	PP	4.52	50.435	98
Aromandendrene	S	1.15	51.487	91	Curzerane	S	1.66	42.897	98	Alpha-	M	1.34	33.740	86
										Terpineol				
Alpha-Cubenene	S	2.42	21.816	99	Caryophyllene oxide	S	1.07	47.430	74	Alpha-	S	1.66	21.811	99
•					, , ,					Cubenene				
Samma-	S	4.04	37.582	98	Nerolidol	S	1.21	48.759	74	Gamma-	S	3.10	37.568	98
Cadinene	_	-								Cadinene				
					Napthalene,1,2,2,4,4a,7-	Α	1.58	49.054	95	2-(4a,8-	Α	1.03	51.487	5
					hexahydro-1,6-dimethyl-			.0.00		Dimethyl-			0	·
					4-(1-methylethyl)-					2,3,4,5,6,8a-				
					i (i iiidaiyidaiyi)					hexahydro-				
										1H-				
									naphthalen-2-					
									yl) propan-2-					
								ol						
		Spathulenol	PP	1.61	49.864	95	2-	S	2.87	28.730	9			
			Spatriulerior	ГГ	1.01	49.004	95	Undecanone	3	2.01	20.730	Э		
			Gurjunene	S	1.12	50.254	96	Zingiberene	S	4.28	35.763	9		
			,	S	1.12	50.234	43	Beta-	S	2.14	36.092	_		
				Cis-Thujospsene	3	1.13	50.550	43		3	2.14	30.092	9	
			0	0	0.04	F0 000	0.4	Bisabolene	0	0.00	F0 007	_		
			Germacrene D	S	3.61	50.606	94	Tumerone	S	2.06	50.697	9		
			Beta-elemenone	S	4.26	50.683	64							
				Beta-elemenone	S	5.05	50.825	95						
				Beta-elemenone	S	2.50	50.987	96						
			Epicurzerenone	S	15.10	51.164	99							
			Cadinene	S	2.98	51.330	93							
		Alpha-Patchoulene	S	4.70	51.487	74								
			aR-Turmerone	S	2.48	51.830	53							

Description: ¹ Component of GC-MS analysis. ² S=Sesquiterpenoids, PP=Phenylpropanoids, A=Alipatichs, M=Monoterpenoids. ³ Concentration of component. ⁴ Retention time. ⁵Quality.

Table 3 Component and concentration of essential oils from seeds, mace, and fruit flesh of Banda nutmeg (Myristica fragrans Houtt)

		Seeds Oil				Mace Oil					Flesh Oil					
Component ¹	Class ²	Conc (%) ³	RT ⁴	Q ⁵	Component ¹	Class ²	Conc (%)3	RT⁴	Q ⁵	Component ¹	Class ²	Conc (%)3	RT⁴	Q ⁵		
Alpha-pinene	М	7.8	4.911	96	Alpha-pinene	М	10.51	4.911	96	Alpha-pinene	М	7.14	4.906	96		
Beta-pinene	M	10.37	6.715	97	Beta-pinene	M	8.34	6.706	97	Beta-pinene	M	5.30	6.706	97		
Myristicin	Α	8.72	51.964	99	Myisticin	Α	10.14	51.964	99	Myristicin	Α	10.46	51.96 4	99		
Beta- phellandrene	M	24.54	7.015	91	Beta- phellandrene	M	1.57	9.763	91	Beta- phellandrene	М	1.36	9.773	91		
(+)-4-carene	М	1.21	8.777	98	(+)-4-carene	M	1.81	8.773	98	(+)-4-carene	M	2.88	8.782	96		
Beta-myrcene	M	1.42	8.144	96	Beta-myrcene	M	1.05	8.139	96	(+)-4-carene	М	2.44	12.77 3	98		
D-limonene	M	2.24	9.439	98	D-limonene	М	2.21	9.435	98	D-limonene	M	3.31	9.439	98		
Gamma- terpinene	M	1.99	11.206	97	Gamma- terpinene	M	3.18	11.206	97	Gamma- terpinene	М	3.86	11.21 5	97		
Beta- phellandrene	M	1.48	9.773	91	Bicyclo [3.1.1] hexan- 4methylene-1-(1 methylethyl)-	Α	14.58	7.001	96	Trans- isoeugenol	PP	1.17	53.41 6	98		
o-Cymene	M	1.28	12.130	97	o-Cymene	M	1.54	12.120	97	alpha-terpineol	М	19.99	33.91 6	90		
alpha-terpineol	M	1.23	33.859	86						Terpinen-4-ol	М	14.42	28.82 0	97		
Terpinen-4-ol	M	9.48	28.806	97						Eugenol	PP	2.71	50.47 8	98		
Eugenol	PP	1.01	50.478	98						2',3',4'Trimetho xyacetophenon e	М	8.82	57.29 2	91		
5-Isopropyl- 2methylbicyclo [3.1.0] hexan- 20ol	S	2.24	21.287	98						1,3- Benzodioxole, 4-methoxy-6- (2-propenyl)	М	16.79	52.03 0	99		
Bicyclo [3.1.0]hexan-2- ol, 2-methyl-5- (1- methylethyl)-,(1. alpha, 2 alpha,	S	2.11	25.725	98						Bicyclo [3.1.1] hexan-4- methylene-1-(1 methylethyl)-	S	1.13	6.992	96		
5-alpha)																
Safrole	Α	3.6	42.906	98												
Methyleugenol	PP	1.13	48.273	98												
1,3Benzodioxol e,4methoxy-6- (2-propenyl)	М	21.08	52.035	99												

Description: Component of GC-MS analysis. S=Sesquiterpenoids, PP=Phenilpropanoids, A=Alipatichs, M=Monoterpenoids. Concentration of component. Retention time.

each component was at various concentrations in each part of the plant. The other chemical components of essential oils were only identified from certain parts of nutmeg fruits. The difference in components and its concentrations can be determined by several factors including plant types and analyzed plant parts (Figueiredo *et al.* 2008; Kizil *et al.* 2015).

The aroma of an essential oil is formed by all components that constitute the essential oil, both the component and its minor (supporting) components. Significant differences of chemical components were found in essential oils between Ambon Forest nutmeg and Banda nutmeg. In Ambon Forest nutmeg, essential oil, the main chemical component dominated sesquiterpene is by compounds, while monoterpene compounds are more dominant in Banda nutmeg essential oil. The different chemical components and contents of essential oils in Ambon Forest nutmeg and Banda nutmeg cause the aroma produced from these two types of essential oils to be very different (Ma'mun 2013).

Data from the analysis of essential oil chemical component of Ambon Forest nutmeg were then processed to generate a heatmap profile as shown in Figure 3. Based on the heatmap profile, the chemical component of Ambon Forest nutmeg essential oil is divided into two groups: group 1 is the major component A and group 2 is the minor component B. The main components of Ambon Forest nutmeg essential oil consisted of chemical compounds Alpha-Cubebene, Gama-unsure, Copaene, Beta-Copaene, Caryophyllene, Humulene, Gama-Cadinene, Germacrene B, Aromandendrene, and Myristicin. Supporting components consisted of Germacrene D,

Guaiol, Eugenol, Curcumene, and the other chemical compounds from the sesquiterpenoids group.

Based on the results of the heatmap analysis, the description of the highest concentration of compounds (it is characterized by green in the figure) was also obtained from each part of Ambon Forest nutmeg. These chemical compounds are sometimes only found in certain parts and not in the other parts. Chemical compounds with high concentrations in seed oil of Ambon Forest nutmeg were Caryophyllene, Humulene, Germacrene B, Beta-Copaene, Gama-elements, and Aromandendrene. Chemical compounds found in fruit were Myristicin, D-Limonene, flesh oil phellandrene, O-Cymene, Linalool, 2-Undecanone, Alpha-Terpineol. Zingeberene, Beta-bisabolene. 2(4a,8-Dimethyl-2,3,4,5,6,8a-Tumerone. and hexahydro-1H-naphthalen-2-yl) propa-2ol. Chemical compounds with high concentrations in mace oil were Beta-Curcumene, Cis-muurole-3,5-diene, Curzerane, Caryophyllene oxide, Neroidol, Naphthalene 1,2,3,4, 4a,7-hexahydro-1, 6-dimethyl-4-(1-methylethyl), Spathulenol, Gurjunene, Cis-Thujopsene, Elemenone, Germacrene Epicurzerenone. D, Cadinene, alpha-Patchoulene, and Ar-Turmerone.

The Heatmap analysis results also showed that there were major components that characterize the parts of the analyzed nutmeg fruits. The marker components in Banda nutmeg fruit flesh oil were D-Limonene, Beta-phellandrene, Alpha-Terpineol, Alphapinene, Beta-pinene, (+)-4-carene, Myristicin, Gammaterpinene, Terpinen-4-ol, 2',3',4'-Trimethoxyacetophenone, Trans-isoeugenol, Eugenol, 1,3-Benzodioxole- 4-methoxy-6-(2-propenyl), and Bicyclo [3.1.1]hexan-4-methylene-1-(1 methylethyl). In

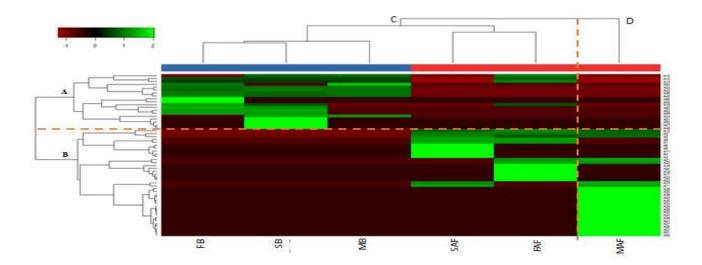


Figure 3 Heatmap grouping of essential oil components of Ambon forests nutmeg and Banda nutmeg. The main component (A), supporting component (B), oil from the analyzed part (C, D); essential oil component (A1-56); Banda .nutmeg fruit flesh oil (FB), Banda nutmeg seeds oil (SB), Banda nutmeg mace oil (MB), Ambon Forest nutmeg seeds oil (SAF), Ambon Forest nutmeg fruit flesh oil (FAF), Ambon Forest nutmeg mace oil (MAF).

Banda nutmeg seeds oil, the marker components were O-Cymene, D-Limonene, Beta-phellandrene, Alphapinene, Beta-pinene, (+)-4-carene, Myristicin, Gammaterpinene, Beta-myrcene, Terpinen-4-ol, 2',3',4'-Trimethoxyacetophenone, Safrole, Methyleugenol, Eugenol, 1,3-Benzodioxole-4-methoxy-6-(2-propenyl), 5-Isopropyl-2-methylbicyclo [3.1.0] hexan-20ol, Bicyclo [3.1.0]hexan-2-ol, and 2-methyl-5-(1-methylethyl)-(1.alpha, 2 alpha, 5- alpha). The marker chemical compounds in Banda nutmeg mace oil were O-Cymene, D-Limonene, Beta-phellandrene, Alphapinene, Beta-pinene, (+)-4-carene, Myristicin, Gammaterpinene. Beta-myrcene, 2',3',4'Trimethoxyacetophenone, and Bicyclo [3.1.1] hexan-4-methylene-1-(1 methylethyl). The overall identified components in Banda nutmeg dominated by the monoterpene group.

Myristicin compound is a marker compound that gives a distinctive aroma to nutmeg oils. Myristicin compound found in Banda nutmeg oil was also found in Ambon Forest nutmeg oil. Based on the analysis, the myristicin in Ambon Forest nutmeg oil was 1.3% in seeds, 1.16% in mace, and 5.19% in fruit flesh, while in Banda nutmeg it was 8.72% in seeds, 10.14% in mace, and 10.46% in fruit flesh (Figure 4). The myristicin contents of the three parts of Ambon Forest nutmeg were still lower compared to those of Banda nutmeg oil. The study of Jamal & August (2004) showed different results, in which myristicin was not found in M. fatua Houtt nutmeg oil. The components of chemical compounds identified in Ambon Forest and Banda nutmeg essential oils were highly variable which showed the different components and concentrations. These differences were apparently due to the differences in plant types and the environment. The difference in the chemical components of essential oils is the result of secondary metabolites that are influenced by genetic, environmental, and ontogenetic factors (Figueiredo et al. 2008; Kizil et al. 2015).

Myristicin is a clear liquid, insoluble in water, but soluble in organic solvents. Myristicin has a distinctive

smell like spices and the aroma is sharp and volatile. Its molecular weight is 192 g/mol and its specific gravity is 1.1437 g/mol. The refractive index is 1.540 with a wavelength/max λ of 278 nm. The other names of myristicin are 5 allyl-1 methoxy-2,3 methylene dioxybenzene or 5 methoxy safrole. Myristicin is a volatile component that has a peculiar smell of nutmeg and has a great killing power against insect larvae and can increase mental activity or function as a psychoactive or psychotropic material (Kapelle & Laratmasel 2014). Myristicin can act as a serotonin receptor agonist and contains hallucinogenic compounds which can be used as effective insecticide ingredients (Barceloux 2008).

CONCLUSION

The analytical results of essential oil contents showed that the seeds, mace, and fruit flesh of Ambon Forest nutmeg contained 0.63%, 0.30%, and 0.04% essential oil, respectively, lower than Banda nutmeg essential oil content in the seeds (1%), mace (40%), and fruit flesh (3.5%). The analytical results of the chemical composition of Ambon Forest nutmeg essential oil showed 12 identified compounds in nutmeg seeds oil, 24 compounds in mace oil, and 17 compounds in fruit flesh oil; while for Banda nutmeg, 18 compounds in the seeds, 10 compounds in the mace, and 15 compounds in the fruit flesh were identified. Ambon Forest nutmeg produced the chemical compound Copaene as the highest content compared to the other compounds, i.e., 28.41% in the seeds, 10.42% in mace, and 23.33% in fruit flesh. Myristicin compound which is the main marker compound and gives a distinctive aroma of nutmeg oil, was also found in Ambon Forest nutmeg with the contents of 1.30% in the seeds, 1.16% in mace, and 5.18% in fruit flesh, but these results were relatively low compared to Banda nutmeg with Myristicin contents in the seeds was 8.72%, mace was 10.14%, and fruit flesh was 10.46%.

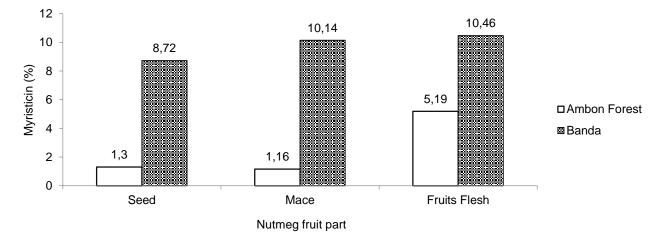


Figure 4 Myristicin content (%) in Ambon Forest nutmeg and Banda nutmeg.

REFERENCES

- Afoulous S, Ferhout H, Raoelison EG, Valentin A, Moukarzel B, Couderc F, Bouajila J. 2013. Chemical composition and anticancer, antiinflammatory, antioxidant and antimalarial activities of leaves essential oil of *Cedrelopsis grevei*. Food Chem Toxicol. 56: 352–362. https://doi.org/10.1016/i.fct.2013.02.008
- Assagaf M, Hastuti P, Hidayat C, Supriyadi. 2012.Perbandingan ekstraksi oleoresin biji pala (*Myrictica fragrans* Houtt) asal Maluku Utara menggunakan metode maserasi dan gabungan distilasi-maserasi. *Journal Agritech*. 32(3): 240–248
- Barceloux DG. 2008. Medical Toxicology of Natural Substances: Foods, Fungi, Medicinal Herbs, Toxic Plants, and Venomous Animals. New York (US): J Wiley.
- De Wild WJJO. 2000. *Myristicacea* Series I-Seed Plant. Flora Malesiana Vol. 14. Nationaal Herbarium Nederland. Nederland (ND): Universiteit Leiden branch.
- Fajriah S, Darmawan A, Megawati, Hudiyono S, Kosela S, Hanafi M. 2017. New cytotoxic compounds from *Myristica fatua* Houtt leaves against MCF-7 cell lines. *Phytochem Letters*. 20: 36–39. https://doi.org/10.1016/j.phytol.2017.03.013
- Fajriah S, Megawati. 2015. Phytochemical screening and toxicity assay from *Myristica fatua* Houtt leaves. *Chimica et Natura Acta*. 3(3): 116–119. https://doi.org/10.24198/cna.v3.n3.9219
- Figueiredo AC, Barroso JG, Pedro LG, Scheffer JJC. 2008. Factors affecting secondary metabolite production in plants: volatile components and essential oils. *Flavour and Fragrance Journal*. 23: 213–226. https://doi.org/10.1002/ffj.1875
- Heyne. 1987. *Tumbuhan Berguna Indonesia Vol 3*. Jakarta (ID) Yayasan Sarana Wana Jaya.
- Jamal, Agusta. 2004. Komposisi Kimia Minyak Astiri Pala Wegio (*Myristica fatua* Houtt). *Berita Biologi*. 7(3): 155–158.
- Kapelle IBD, Laratmase1 MS. 2014. Trimyristin isolation from nutmeg and synthesis of methylester using heterogen catalyst. Indonesian *Journal Of Chemical Research*. 2: 160–165.
- Ketaren S. 1987. *Pengantar Teknologi Minyak Atsiri*. Balai Pustaka. 458 pp.
- Kizil S, Toncer O, Diraz E, Karaman S. 2015. Variations in essential oil rates and compositions characteristics and essential oil components of zahter (*Thymbra spicata* I. Var. Spicata) populations

- in semi-arid climatic conditions. *Turkish journal of field crops*. 20(2): 242–251. https://doi.org/10. 17557/tjfc.46517
- Lim,T.K. 2012. Edibel Medicinal and Non-Medicinal Plants.Vol 3, Fruit. Springer, New York (US): Pp. 572–574. https://doi.org/10.1007/978-94-007-2534-8_79
- Ma'mun. 2013. Characteristics of Oil and Trimyristin Isolation of Papua Nutmeg Seeds (*Myristica argentea*). *Jurnal Littri*. 19(2): 72–77.
- Nishida R, Shelly TE, Whittier TS, Kaneshiro KY. 2000. α-Copaene, a potential rendezvous cue for the mediterranean fruit fly, *Ceratitis capitata*. *Journal of Chemical Ecology*. 26: 87–100. https://doi.org/10.1023/A:1005489411397
- Pal M, Srivastava M, Soni DK, Kumar A, Tewari SK. 2011. Composition and anti-mikrobial activity of essensial oil of *Myristica fragrans* from Andaman Nicobar Island. *International Journal of Pharmaceutical and Life Science*. 2(10): 1115–1117.
- Quintans JS, Soares BM, Ferraz RP, Oliveira AC, da Silva TB, Menezes LR, Sampaio MF, Prata AP, Moraes MO, Pessoa C, Antoniolli AR, Costa EV, Bezerra DP. 2013. Chemical constituents and anticancer effects of the essential oil from leaves of *Xylopia laevigata*. *Planta Med*. 79: 123–130. https://doi.org/10.1055/s-0032-1328091
- Shafiq MI, Ahmed M, Rasul A, Samra ZQ, Qadir MA, Mazhar S, Ali A. 2016. Chemical Composition of the Essential Oils of Nutmeg and Mace by GC-FID/MS Indigenous to Pakistan and Evaluation of their Biological Activities. *Latin American Journal of Pharmacy*. 35(10): 2176–2184.
- SNI. 2006. *Minyak Pala*. Standar Nasional Indonesia 06-2388. Jakarta (ID): Badan Standarisasi Nasional. 6 hlm.
- Turkez H, Togar B, Celik K. 2013. Effects of copaene, a tricyclic sesquiterpene, on human lymphocytes cells in vitro. *Cytotechnology*. 66: 597–603. https://doi.org/10.1007/s10616-013-9611-1
- Turkez H, Togar B, Tatar A, Geyıkoglu F, Hacımuftuoglu A. 2014. Cytotoxic and cytogenetic effects of α-Copaene on Rat neuron and N2a neuroblastoma cell lines. *Biologia*. 69(7): 936–942, https://doi.org/10.2478/s11756-014-0393-5
- Vinholes J, Rudnitskaya A, Goncalves P, Martel F, Coimbra MA, Rocha SM. 2013. Hepatoprotection of sesquiterpenoids: a quantitative structure-activity relationship (QSAR) approach. *Food Chem.*146: 78–84. https://doi.org/10.1016/j.foodchem.2013.09. 039